

NEW TEACHER REGISTRATION












New Teacher Registration

This guide is to assist teachers in File Edit View Favorites Tools Help X Convert - Seelect Creating a NelsonNet teacher account.

Please note Teacher accounts are only accepted for teachers at schools that have adopted a Nelson Cengage Learning Title as a core resource (i.e One textbook per student)

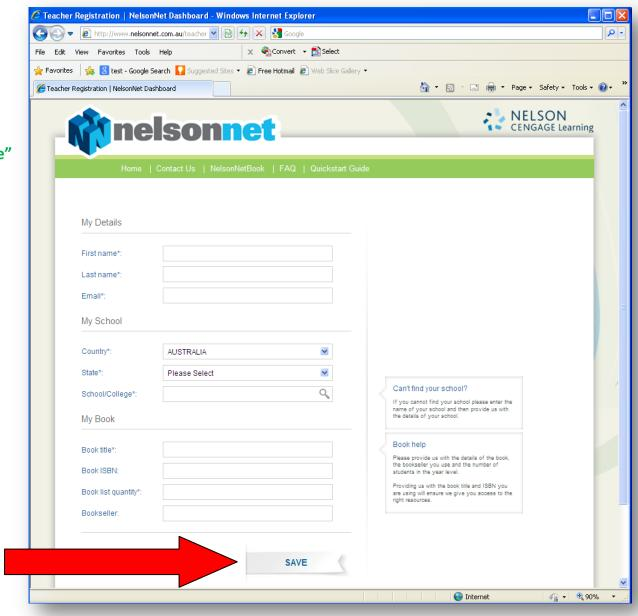
Step one

Go to <u>www.nelsonnet.com.au</u> and select "Create a new teacher account"




Step two

Complete all of the details on the "My Details" screen and click "Save"



Step three

You will then be taken to the next screen to confirm that your request has been received.



Step four

After we have verified your details you will then receive two emails.

The first one will have a link to create your password and the second email will contain your access code/s.

The second email will have an attachment showing how to enter your access codes.

